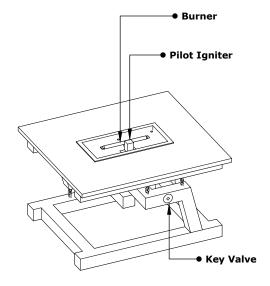
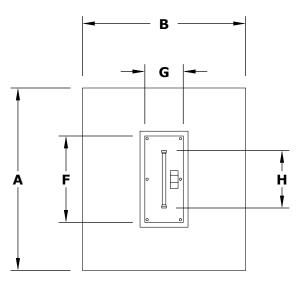
NEWTON FIRE TABLE - FLOATING APPEARANCE

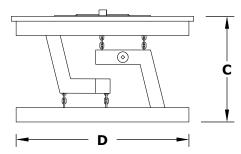






ISOMETRIC VIEW

TOP VIEW



RIGHT SIDE VIEW

В

34"

34"

34"

A

38"

52"

66"

С

22"

22"

22"

D

36"

48"

60"

Е

28"

28"

28"

F

18"

24"

36"

G

8"

8"

8"

н

12"

18"

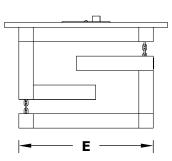
24"

PART NUMBER

OPT-NWT138

OPT-NWT152

OPT-NWT166



FRONT SIDE VIEW

BTU

25,000

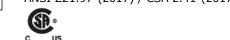
35,000

50,000

Fire Pit Material: Steel Pan Material: 304 Stainless Steel Burner Material: 304 Stainless Steel

Standard 2" Flange on all pans Standard 2" Depth on all pans

110V ELECTRONIC IGNITION ANSI Z21.97-(2017) / CSA 2.41-(2017)



Match Lit Unit Includes: Pan, Burner, Gas Orifice, Gas Hoses, Key Valve, Key, 110v Ignition Unit Includes: Pan, Burner, Gas Orifice, Gas Hoses, Key Valve, Key, Plug & Play Electronic Valve, Pilot Igniter.

Proprietary & Confidential: The information contained in this drawing is the sole property of The Outdoor Plus. Any reproduction or as a whole without written permission of The Outdoor Plus is prohibited.