
•IRONHAUS•

Classic, Black Iron, Elegant Series Installation Instructions




1. Included hardware:

4 Brackets, 2 Lead Anchors, 4 Washers, 4 Screws to attach brackets to frame, 2 Screws to use with lead anchors. Allen wrench & 4 Compression bolts. 2 Self taping screws to use if mounting to lentil.



2. Attach mounting brackets on all four corners as shown. Use washer & small screw.




3. Use optional compression bolts if a friction install is desired. If you choose to install with lead anchor lags, skip to next step.



4. Hammer or bend tab to tightly fit to fireplace opening. With a marker or pencil. Mark within slot for the lead anchor placement.

5. Drill hole with a 5/16" into firebrick or 3/8" drill bit. (not provided). Insert lead anchor.



6. Tighten lag bolt (provided) until flange is snug. Adjust as needed to make door fit well on opening face.



7. Self taping 1/4" screws are provided if mounting to a lentil bar is desired. Use 15/64" drill bit. (not provided)

Optional. Pack insulation (provided) in back of door to help seal off smoke leakage. (picture not shown).

IRONHAUS

Care and Maintenance Instructions

IMPORTANT-READ BEFORE STARTING A FIRE

IT IS HIGHLY RECOMMENDED THAT YOU HAVE A QUALIFIED PROFESSIONAL INSTALL YOUR FIREPLACE ENCLOSURE. CONTACT A FIREPLACE EQUIPMENT DEALER IN YOUR AREA.

Note the following:

- As a rule, build fires small and as far back as possible at least 7" from enclosure.
- Do not jar or hit the tempered/neoceram glass panels as they could shatter.
- Be sure your fireplace was neutralized of all muriatic acid (often used to clean off mortar, etc. during construction) before installing door.
- Be sure your door is not installed with a "twist" to the frame. This may cause your glass to break un necessarily.
- Read your warranty to understand its limitations and coverages.
- Never clean your doors when the glass is hot.
- Grout doors that have gaps, etc. around the frame (we recommend a mason or a qualified fireplace equipment dealer)
- To clean your doors use mild soap and water. On smoke stains use a soft brush, if necessary, being careful not to scrub too hard. Avoid using ammonia based or harsh chemical products. Many glass cleaners provided by a fireplace dealer may be suitable.

It is very important that you understand your fireplace and your new fireplace product before you attempt to start a fire. If you follow the guidelines for proper usage of your fireplace, you can enjoy it for many years. Since you have changed the conditions under which your fireplace now operates differently. Experimenting for a period until you become familiar with its new behavior. Before any fire is started always check to be sure the flu is open and clear of obstructions. If it's early fire season and the chimney is dirty it should be cleaned.

Never leave one door open and one door shut, which causes the glass to heat unevenly and the fireplace to burn irregularly. Use good judgment and care in building large fires, especially ones of Christmas wrapping, pallet plants, scraps, etc. These materials put out gases that could stain your finish and also burn at a much hotter temperature. In fact, medium size fires are your most effective, so avoid big fires altogether if you can. Remember these doors, like all other door's are not indestructible. The glass, mesh, and finish will last for a long time with proper care.

•IRONHAUS•

Ironhaus Finish and Warranty Information

FINISH COLOR & TEXTURE DISCLAIMER

Due to individual computer monitor limitations, the color samples on your screen may not accurately reflect finish colors and textures. All finishes are handcrafted, resulting in variations from one piece to another, just as in other forms of art. Manufacturer will not accept a return based on custom finish requests. Manufacturer does not recommend outdoor fireplace door applications, and water damage will not be covered. On DV gas faces care should be taken to avoid install option where a Ironhaus screen is closer than 2" as this condition can cause finish failure. To confirm your finish choice, check your finish color and texture selections carefully on the finish selections page or please order finish samples online.

IRONHAUS LIMITED WARRANTY Important! Please Read This Warranty Before Installing or Using Ironhaus Products!

Ironhaus products i.e., furnishings (not glass, finish, mesh parts and accessories sold separate from) are warranted to retail purchaser-user to be free from defects on material and workmanship for as long as you own your home (where enclosure was originally installed). Glass carries a 90 day warranty. Finishes are not warranted, except as found faulty upon inspection prior to use.

Because of the nature of Ironhaus finishes, instances of damage due to excessive fires, neglect, misuse or abuse will be the sole discretion of manufactures judgment for remedy. Color finishes, especially custom ordered colors may vary slightly in shade and are not guaranteed to perfectly match or coordinate. Customer/purchaser accepts risk of any slight shade variations that may occur; however, variations deemed significantly varied may be reapplied at manufactures judgment and discretion. Customer/purchaser is responsible for following recommended guidelines of care and maintenance of the product and proper operation of same (see Care and Maintenance Instructions).

All fireplace products are warranted as expressed herein in their original installation only. Products installed improperly or in non-conformance with state and local building codes could nullify the warranties expressed and implied herein. Commercial applications are warranted for 90 days on material and workmanship from date of purchase. Transit damage and results from alterations are not covered by this warranty.

Manufacture disclaims all other warranties, whether expressed or implied, and specifically disclaims the implied warranties of merchantability and fitness for a particular purpose. In no event shall manufacture be liable, to customer/purchaser or user, in warranty, contract, negligence, strict liability or otherwise, for any damages, whether incidental or consequential, which are alleged to be caused by one or more of our products. Therefore, the sole and exclusive remedy against us for breach or warranty breach of contract, nor in negligence or strict liability or otherwise shall be vested only in the retail purchaser-user and shall be limited to refund of the purchase price. Installation and removal charges and related labor costs will not be our liability and are not covered by the stated exclusive remedy. Glass, parts and accessories sold separately are sold "as is". Limited warranty is specifically offered to the original retail purchaser-user. The distributor or dealer is authorized to pass that warranty on to the retail purchaser, if applicable. However, no other authority is given to make warranties or representations on our behalf, and unauthorized extensions of warranties by our customers/purchasers shall remain the customer's sole responsibility.

The customer/purchaser is responsible for determining the suitability of our products for customer's use or resale, or for incorporating them into objects or for applications which the customer designs, assembles, constructs or manufactures. If the need arises, to use this warranty, furnish proof and a detailed report to your dealer.